







- -40-135°C Operating Temperature
- .500" diameter- Compact Size
- +-.15% Linearity FS
- 30-10,000 psi pressure ranges
- · Absolute or Gage
- Media Liquid, Air, & Gas

DESCRIPTION

The PPS02 is a miniature pressure sensor manufactured for variety of high pressure applications. This silicon pressure transducer has been designed for medical, industrial, and commercial applications. The stainless steel design and high temperature component selection allows the sensor to be used in high temperature (150C available upon request) applications.

The PPS02 series utilizes MEMS piezo-resistive sensors inside of a media isolated SS housing which has superior long term stability and accuracy.

The design is simple, cost effective, and proves reliable for OEM customers. Please contact us for Custom design availability.

APPLICATIONS

- · Medical Devices
- Industrial Automation
- · Agricultural Equipment
- Chemical Process
- Natural Gas

Maximum Environmental Ratings

Operating Temperature -40°C to 135°C Storage Temperature Range-55°C to 135°C

PPS02 Operational Characteristics

 $V_{+} = 5V$, $V_{-} = 0V$, Temperature = 25°C

PARAMETER	SYMBOL	MIN	TYP	MAX	UNITS
Excitation Voltage	V _{EX}	4.75	5.0	5.25	V
Excitation Current	I _{EX}		1	1.5	mA
Input Impedance		3	5	8	kΩ
Output Impedance		3.5	5	6	kΩ
Hysteresis			.05	.08	%FS
Zero Pressure Output (note 1)	V _{os}			3	mV
Linearity (note 2)		-0.15		0.15	%FS
Repeatability			+05		%FS
Full Scale Output		60			mV
Temperature Error (Span/Offset @ 35C)			.75	1	%FS
Overpressure (note 5)				10	KPSI
Compensated Temperature Range		-10		80	С
Operating Temperature		-40		125	С

Notes: 1) Measured at zero pressure with .5-4.5V option. 2) Defined as best straight line 3) Media Temperature 30C 4) Air Temperature 30C 5) 1.5 times pressure or 10,000 PSI whichever is lower.

Application Information

Package

The body design is made of stainless steel (SS316L), which allows for easy manufacturability and long term stability. Automotive grade vibration proof design for engine mount. Viton O-ring used.

Stability

The silicon MEMS media isolated pressure sensor is mounted to a ceramic base and sealed into the SS housing. Proprietary factory calibration and analysis provide the customer with the most stable product possible with this technology.

Pressure port

1/4" -18NPT and 1/8"-18NPT threads are an option found in the PPT5X and PPT8X series . Other port fittings such as 7/16-20UNF, and 1/4" BSP are available for OEM customers.

Media

The pressure port is tolerant to most media including but not limited to oil, air, gas, some corrosive media, and salt water.

Wetted parts

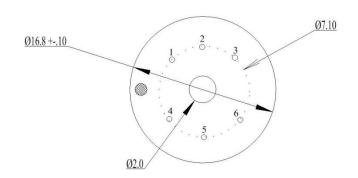
The wetted surfaces are composed of (316SS) stainless steel, or Hastelloy.

Pressure ranges

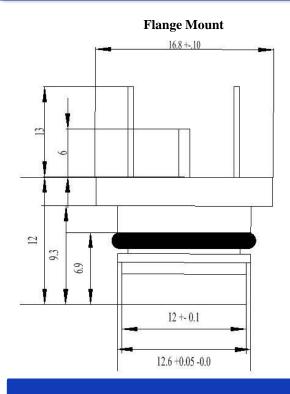
Standard pressure ranges are 500, 1000, 2500, 5000, 7500, and 10000 psi in absolute and gage. Custom pressure ranges are available for OEM customers.

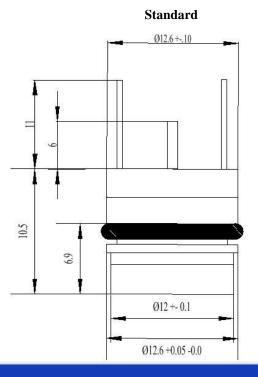
Electrical Connections

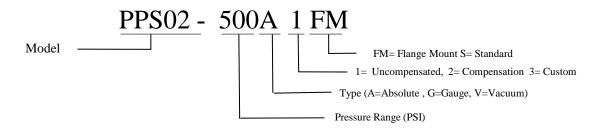
Pin	Electrical Connection
1	Not Used
2	+Out
3	In-
4	Not Used
5	-Out
6	+In



Mechanical Dimensions (mm)







Standard Part Numbers

Model	Pressure Range PSI	Туре	Max Over Pressure
PPS02-500G1	500	Gauge	1500
PPS02-1kG1	1000	Gauge	3000
PPS02-3kG1	3000	Gauge	9000

Ph: (480) 269-1665 sales@PhoenixSensors.com

Notice

PhoenixSensors LLC reserves the right to make changes to the product contained in this publication. PhoenixSensors LLC assumes no responsibility for the use of any circuits described herein, conveys no license under any patent or other right, and makes no representation that the circuits are free of patent infringement. While the information in this publication has been checked, no responsibility, however, is assumed for inaccuracies.

PhoenixSensors LLC does not recommend the use of any of its products in life support applications where the failure or malfunction of the product can reasonably be expected to cause failure of a life-support system or to significantly affect its safety or effectiveness. Products are not authorized for use in such applications.