





DESCRIPTION

The PPT80 is a pressure transducer manufactured for a high operating temperature range for the most challenging of applications. This silicon pressure transducer was designed for industrial and commercial applications. The stainless steel design and high temperature analog component selection allows the sensor to be used in high temperature applications.

The PPT80 series utilizes MEMS piezo-resistive sensors pressurized on the passive backside of the SS housing which has superior long term stability and accuracy (.15% Linearity).

The design is simple, cost effective, and proves reliable for OEM customers. Please contact us for Custom design availability.

• Low Pressure

- Media Isolated -SS316
- -20-125°C Operating Temperature
- Compact Size
- +-.15% Linearity FS
- Ratio 0.5 4.5V, 1-5V, 4-20mA, RS485
- 5-300 psi pressure ranges
- Absolute or Gage
- Media Liquid, Air, & Gas
- IP67

APPLICATIONS

- · Consumer products
- Industrial Automation
- HVAC
- Automotive Engine
- Compressor
- Pneumatic

Maximum Environmental Ratings

 $V_{+} = 5V, V_{-} = 0V, Temperature = 25^{\circ}C$

| ·+ ··, ·· ··, ······· ··· | | | | | |
|---|------------------|-------|-----|------|-------|
| PARAMETER | SYMBOL | MIN | TYP | MAX | UNITS |
| Supply Voltage | V _{DD} | 9 | 12 | 27 | V |
| Supply Current | I _{DD} | .25 | 1 | 1.5 | mA |
| Upper Output Voltage (Note 1) | V _{OUT} | | 4.5 | 5.2 | V |
| Lower Output Voltage | V _{OUT} | .18 | .5 | | V |
| Linearity (Note 2) | | -0.15 | | 0.15 | %FS |
| Temperature Error (Null and Span) (Note 3) | | -1 | | +1 | %FS |
| Response Time | t _R | | 1 | 10 | ms |
| Total Error Band (Note 4) | | 25 | | .25 | %FS |
| Compensated Temperature Range | С | 0 | | 50 | С |
| Operating Temperature Range | С | -25 | | 125 | С |

Notes:

1) Measured with Supply Voltage at 5V. Output is ratiometric. 2) Defined as best straight line 3) Measured from 0°C to 70°C 4) Measured over compensated temperature range -25-85C

Application Information

Package

The one piece body design is made of stainless steel (SS316L), which allows for easy manufacturability and long term stability. Automotive grade vibration proof design for engine mount.

Stability

The silicon MEMS pressure sensor element is mounted to a ceramic base and sealed into the SS housing. The selection of thermally capability materials reduce the mechanical stress on the sensor resulting in greater stability over time and temperature.

Additional stability is gained from factory stabilization of all sensors.

Pressure port

1/4" -18NPT and 1/8"-18NPT threads are standard SS fittings. Other port fittings such as 7/16-20UNF, and 1/4" BSP are available for OEM customers.

Media

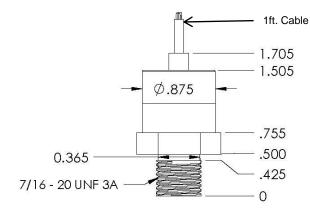
The pressure port is tolerant to most media including but not limited to oil, air, gas, some corrosive media, and salt water.

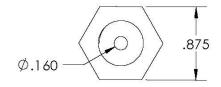
Wetted parts

When checking media capability, the wetted surface is composed of only stainless steel (316).

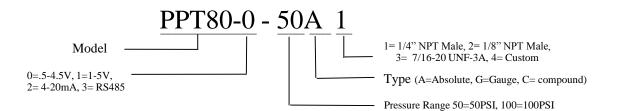
Pressure ranges

Standard pressure ranges are 50, 100, 150, 200, and 300 psi in absolute and gage. Custom pressure ranges are available for OEM customers.





Part Number Configuration



Standard Part Numbers

| Model | Pressure Range PSI | Туре | Max Over Pressure |
|---------------|--------------------------|----------|-------------------------|
| PPT80-0-50A1 | 50 | Abs/Gage | 150 |
| PPT80-0-100A1 | 100 | Abs/Gage | 300 |
| PPT80-0-300A1 | 300 | Abs/Gage | 900 |

Ph: (480) 269-1665 sales@PhoenixSensors.com

Notice:

Phoenix Sensors LLC reserves the right to make changes to the product contained in this publication. Phoenix Sensors LLC assumes no responsibility for the use of any circuits described herein, conveys no license under any patent or other right, and makes no representation that the circuits are free of patent infringement. While the information in this publication has been checked, no responsibility, however, is assumed for inaccuracies.

Phoenix Sensors LLC does not recommend the use of any of its products in life support applications where the failure or malfunction of the product can reasonably be expected to cause failure of a life-support system or to significantly affect its safety or effectiveness. Products are not authorized for use in such applications.